- I. The application process for adults with a seven-year continuous stay in the country
 - **1.** Adults with seven years continuous residence in the country in order to complete the application for this category are requested to:
 - a) Add the €300 administrative fee code which you must have already paid to the bank either electronically via e-banking or to a branch of the bank
 - b) Scan your passport in pdf file format
 - c) Download one (1) file in pdf format, with all the documents you have collected that certify seven years of continuous residence in the country, for example:
 - proof of study in public educational institutions in Greece
 - applications for a temporary or permanent residence permit or international protection regime/status
 - copies of rejection decisions on applications for a residence permit or renewal
 - previous temporary residence permits regardless of their issuing authority
 - copies of tax returns/declarations of previous years
 - copy of the official document which proves the issuing of your Greek Tax Identification Number (AFM)
 - documentary evidence about your insurance in a Greek main insurance institution
 - health booklets
 - DEI (Public Power Corporation S.A.-PPC), OTE (Hellenic Telecommunications Organization S.A., OTE Group), EYDAP (Athens Water Supply and Sewerage Company) bills, and mobile telephony bills in your name
 - bills of credit/financial institutions
 - documentary evidence about transfer of remittances to the countries of origin, through credit/financial institutions, financial institutions which offer intermediation financial services and particularly capital transferring, foreign exchange and payment service providers, according to Law 3862/2010, which are supervised by the Bank of Greece
 - certificates of attendance of Greek language courses
 - court decisions
 - decisions of administrative expulsion which have not been executed
 - copies of previous passports (all pages)
 - civil status documents
 - documentary evidence of hospitalization in public hospitals
 - notarial documents edited in your presence
 - extract from the book of crimes and incidents kept by the Police Department
 - official documents ordering departure from the country

Step 1∘

Go to the <u>link</u> and at the end of the page there is the category <u>Submit Application for Exceptional</u> <u>Reasons.</u> When you click on it, the following image appears:

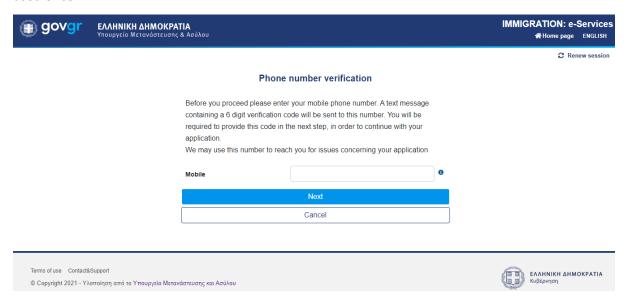




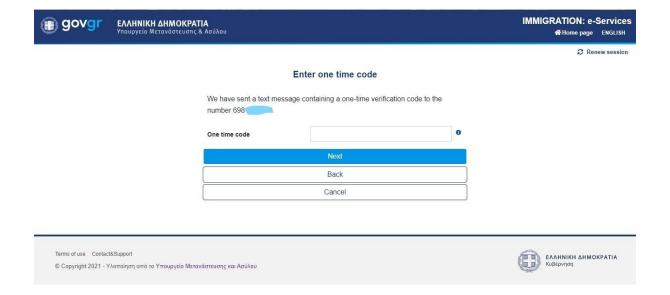
The three categories of people who can apply are shown in blue boxes. Go to the category **Adults with a seven-year of continuous residence in the country** to submit the application and click **Apply**.

Step 2nd

Once you click application submit it will take you to a page asking you to write your mobile phone in which you will receive a message with a six-digit code that lasts for 3 minutes and this code can only be used once.

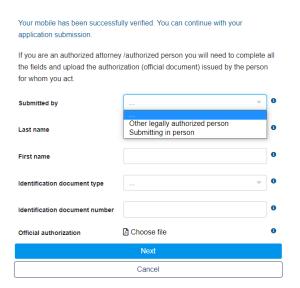


Immediately afterwards you will be shown a page where you will be asked to write the code sent to you on your mobile phone. _



<u>Step</u>^{3d}

In this step you must indicate whether you are submitting the application yourself or not. If you are submitting it yourself, in the **Submit From** field you select **"Submitting in person"** and then you do NOT need to fill in the next identification fields because they relate only to authorized representatives or lawyers.

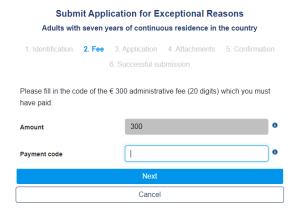


Step⁴

The next step is to fill in the number of the paid administrative fee. This fee costs 300 euros, has a code 2108 and can be issued either electronically on this page or via KEP. This fee will then have to be paid to a bank either electronically via e-banking or to a branch of a bank. The code can be found at the top left of the issuing page of the administrative fee. After carefully adding the number press Next



2 Renew session



After carefully filling in the number, press Next

<u>Step</u>5th

On the next page fill in the application with your personal information

CAUTION: In the "Unable to obtain a travel document" field you select NO if you have a passport, YES if you do not have one.

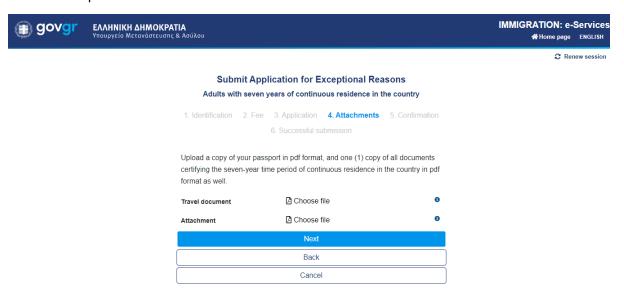


	Mother's first name		0
	Mother's last name		0
	Birthdate		•
		🔻	0
	Sex	*	
	Citizenship		0
	Country of birth	🔻	•
	Marital status	🔻	в
	п	ravel document	
	Unable to obtain a travel document	🔻	0
	Issuing country		0
	Number		0
	Т	ravel document	
	Unable to obtain a travel document	· ▼	•
	Issuing country	*	•
	issuing country	•	
	Number		0
	Date of issue		0
	Expiration date		0
	Re	sidence address	
	Municipality	🔻	•
	Street		•
	Number		•
	Postal code		0
	Expiration date		0
	Re	sidence address	
	Municipality	🔻	0
	Street		0
	Number		0
	Postal code		0
		Next	
		Cancel	

After you have filled in all the information requested, click Next

Step^{6th}

In the next step you are asked to upload the files mentioned above which you must have scanned and converted to pdf format.



After you've uploaded all the required documents, click Next

Step 7th

The next page shows you a form with all the supporting documents you've added, and you need to do a careful check and make sure that all the information is correct. Once you are sure that the application has been filled out correctly click **Submit Application**.

CAUTION: After submission you will see the Application Certificate in pdf file format which you must print and always have with you.



ΑΠΟΛΕΙΚΤΙΚΟ ΥΠΟΒΟΛΗΣ ΑΙΤΗΣΗΣ# Χορήγηση άδειας διαμονής για Εξαιρετικούς Λόγους Ενήλικες με επταετή συνεχή διαμονή στη χώρα Ημερομηνία υποβολής: 16/04/2021 12:19

ΣΤΟΙΧ	ΕΙΑ ΑΙΤΗΣΗΣ
Κινητό τηλέφωνο	
Αρμόδια υπηρεσία	
Υποβολή από	Ο ίδιος
Επώνυμο	
Ονομα	
Είδος εγγράφου ταυτότητας	-
Αριθμός εγγράφου ταυτότητας	*
Είδος τίτλου διαμονής συντηρούντος	2
α/α Αίτησης ή Τίτλου Διαμονής συντηρούντος	
Ποσό	300
Κωδικός πληρωμής	
Όνομα	
Επώνυμο	
Ονομα πατέρα	
Επώνυμο πατέρα	
Ονομα μητέρας	
Επώνυμο μητέρας	
Ημερομηνία γέννησης	
Φύλο	
Ιθαγένεια	
Χώρα γέννησης	
Οικογενειακή κατάσταση	
Στερούμενος διαβατηρίου	
Χώρα έκδοσης	
Αριθμός ταξιδιωτικού εγγράφου	
Ημερομηνία έκδοσης	
Ημερομηνία λήξης	
Δήμος	
Οδός	

CAUTION 1: The system can sometimes "crash" due to technical problems. If you have not completed the application, which means if you have not been shown the Application Certificate in pdf format, then you MUST repeat the application from the beginning.

CAUTION 2: The filing process is NOT completed only with the submission of the application electronically. Within the next few months, the competent department (DAM) to which your request has been filed will contact you in order to make an appointment in which you have to provide biometrics (prints), passport type photos, the administrative fee of 16 euros for the card printing and any additional documents needed in the file (e.g. proof of rental of a house by TAXISNET).

CAUTION 3: When you submit all of the above to the competent DAM then you will be given the Certificate of Deposit (known as a white certificate of exceptional reasons) certifying that you are protected from deportation from the country.

CAUTION 4 After submitting the application, you can <u>check online</u> the stage your application is at until the decision is issued.